NOR-LAKE, INCORPORATED 727 Second Street P.O. Box 248 Hudson, Wisconsin 54016 800-955-5253 715-386-2323 866-961-5253 Parts 800-388-5253 Service 715-386-4291 FAX www.norlake.com

REACH-IN BLAST CHILLERS / FREEZERS







OPTIONAL HACCP DATA PRINTER



USB PORT

PROJECT:

ITEM NUMBER:

MODEL NUMBER:

SPECIFICATIONS FOR: NBCF99/59-8A, NBCF115/55-16A, NBCF220/110-16A

■ Exterior Finish: Stainless steel exterior; satin scotchbrite finish on door, side panels and control panel.

■ <u>Interior Finish:</u> Stainless steel; one-piece construction with rounded internal corners

■ Insulation: The complete cabinet and door(s) are foamed-in-place with CFC-free polyurethane insulation.

■ <u>Hardware:</u> Removable stainless steel wire racks with 1.2" vertical spacing intervals (23 on NBC99/59-8), (25 on NBCF115/55-16A & NBCF220/110-16A); pan guide sets (8 with NBC99/59-8), (10 with NBCF115/55-16A &

NBCF115/55-16A & NBCF220/110-16A); pan guide sets (8 with NBC99/59-8), (10 with NBCF115/55-16A & NBCF220/110-16A); plastic defrost drip tray on outer base; stainless steel feet adjustable from 5.9" to 7.9"; standard product core L-shaped probe for easy extraction; self-closing door with full-height outer stainless

steel handle; removable magnetic gasket; door frame heating element.

■ Electrical: 220/60/3

■ <u>Instrumentation:</u> LCD control board with USB port, encoder, multi-lingual, multi-sector; blast chilling with variable cycle

progression; 20 pre-set blast-chilling cycles; displays interior temperature, product temperature and ventilation speed; maintain temperature at end of blast chilling/freezing cycle.

speed, maintain temperature at end of blast drining/neezing cycle.

■ Refrigeration: R-404a refrigerant; evaporator temperature control with thermostatic valve; hinged evaporator coil cover for easy cleaning of evaporator coil; copper/aluminum corrosion-proofed evaporator coil; electronically controlled,

electric defrost; drain outlet for easy interior cleaning. Note: Models NBCF115/55-16A and NBCF220/110-16A need to be plumbed to a floor drain. Scheduled or time cycled proving for food leavening. The chilling process will take product from +194°F to +37°F in 90 minutes and the freezing process will take product from +194°F

to 0°F in 240 minutes.

Approvals: ETL Safety and Sanitation listed **

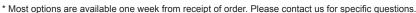
STANDARD FEATURES

- Adjustable feet
- CFC-free polyurethane insulation
- Copper/aluminum corrosion resistant evaporator
- Door frame heater
- Electronically controlled, electrical defrost
- Hermetic compressor
- L-shaped probe

- LCD control board
- R-404a refrigerant
- Removable magnetic door gasket
- Reversible door
- Stainless steel exterior
- Stainless steel half racks
- Stainless steel, polished interior
 ETL Safety & Sanitation listed **
- Warranties: 1 year parts and labor, 5 year compressor

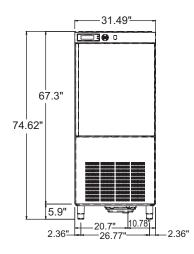
OPTIONAL FEATURES *

- Additional pan guides
- Additional wire shelves
- HACCP data printer

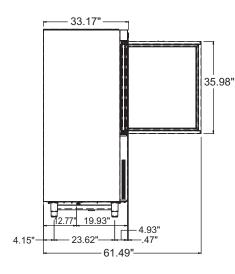


^{**} ETL Sanitation is Intertek Labs Certification Mark which indicates that ETL has tested the equipment to applicable NSF Standards.

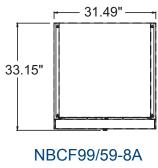




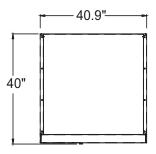
NBCF99/59-8A **FRONT VIEW**



NBCF99/59-8A SIDE VIEW



TOP VIEW

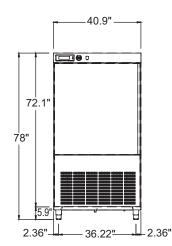


NBCF115/55-16A NBCF220/110-16A **TOP VIEW**

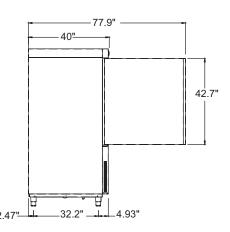
SPECIFICATIONS

Models	NBCF99/59-8A	NBCF115/55-16A	NBCF220/110-16A
Crated Weight (lbs) (kg)	453 (206)	541 (246)	651 (296)
Crated Height (in) (cm)	85 (215)	85 (215)	85 (215)
Crated Width (in) (cm)	35-1/8 (91)	42-1/2 (108)	42-1/2 (108)
Crated Depth (in) (cm)	35 (88)	42-1/2 (108)	42-1/2 (108)
Overall Height (in) (cm)	74-5/8 (187)	78 (195)	78 (195)
Overall Width (in) (cm)	31-1/2 (79)	40-15/16 (102)	40-15/16 (102)
Overall Depth (in) (cm)	33-1/8 (84)	40 (102)	40 (102)
Number of Shelves	3	6	10
Shelf Size (in)	15.7 x 23.6	31.5 x 23.6	31.5 x 23.6
Max Pan Capacity			
12" x 20" x 2.5"	8	16	16
12" x 20" x 1.5"	12	26	26
18" x 26" x 2.5"	-	8	8
18" x 26" x 1.5"	-	13	13
Number of Legs	4	4	4
Condensing Unit Size	3 HP	3 HP	5.5 HP
Refrigerant	R-404a	R-404a	R-404a
Electrical Characteristics	220/60/3	220/60/3	220/60/3
Cord & Plug Furnished	No	No	No
Total Amp Draw	12.5	14.0	17.5

Specifications subject to change without notice.



NBCF115/55-16A NBCF220/110-16A **FRONT VIEW**



NBCF115/55-16A NBCF220/110-16A SIDE VIEW





Revision Date: 05/15 © 2015 NOR-LAKE, INC. Printed in the U.S.A. Part Number: 143350