

High Quality, Durable, and Innovative Water Solutions

| Item# :     | Qty : |  |
|-------------|-------|--|
| Project : _ |       |  |
| Approval :  |       |  |
| Date :      |       |  |



750FD4

# 4" Center Deck-Mounted Faucets with Swing Spouts

#### Features:

- · Heavy-duty chrome-plated brass construction
- Deck-mounted design
- 1/4 turn ceramic cartridges with check valves
- 180°F temperature rating
- Industry-leading 3 year warranty

# **Specifications**:





| Item     | Faucet Centers | Mounting Style | Spout           | Flow Rate | Max Water Temp | Inlet    |
|----------|----------------|----------------|-----------------|-----------|----------------|----------|
| 750FD46  | 4"             | Deck Mount     | 6" Swing Spout  | 2.0 GPM   | 180°F          | 1/2" NPT |
| 750FD48  | 4"             | Deck Mount     | 8" Swing Spout  | 2.0 GPM   | 180°F          | 1/2" NPT |
| 750FD410 | 4"             | Deck Mount     | 10" Swing Spout | 2.0 GPM   | 180°F          | 1/2" NPT |
| 750FD412 | 4"             | Deck Mount     | 12" Swing Spout | 2.0 GPM   | 180°F          | 1/2" NPT |

# **Deck-Mounted Faucet with 6" Swing Spout**



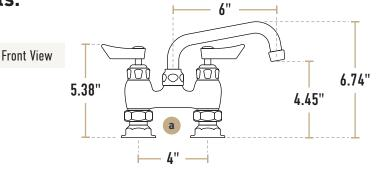








(2) 1/2" NPT Inlets



750FD48

### **Deck-Mounted Faucet with 8" Swing Spout**



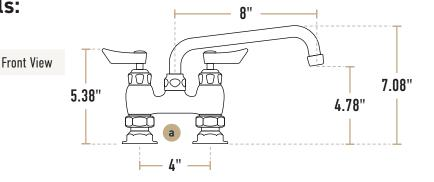


#### **Technical Details:**

#### **Connections**



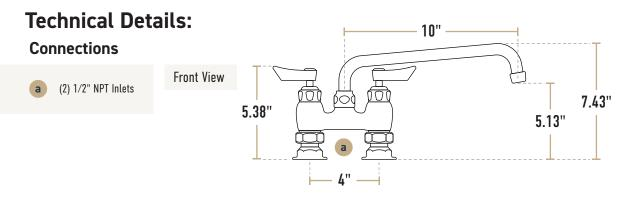
(2) 1/2" NPT Inlets



750FD410

# **Deck-Mounted Faucet with 10" Swing Spout**





# **Deck-Mounted Faucet with 12" Swing Spout**





# Technical Details: Connections Front View 5.38" 7.77"