ICB SH, Stainless

32.8" x 23.4" x 11.8" (83.3cm x 59.4cm x 30.0cm)



- Sleek modernized design language, with rounded angles on the corners and trunk
- Digital readout displays in English, Spanish, or French ---for easier programming and control--- and can show either 'Standard' or Metric measurements. Digital readout also shows machine status, and targeted advertising messages can be programmed for display.
- BUNN Infusion Series technology allows for multiple recipes from one footprint --- with six brew buttons and three batch sizes
- Energy-saver mode reduces tank temperature during idle periods
- Exclusive Peak Extraction™ Sprayhead is multi-directional with a 17-hole design to ensure ultimate uniformity of extraction
- Electronic funnel lock prevents removal of each brew funnel until drip- through is complete
- USB programming capable
- Brew counter keeps track of how many batches are brewed
- Pre-infusion and pulse brew for maximum flavor extraction. Cold brew lockout & digital temperature control further ensure top-notch brewing.
- New Soft Heat® servers [sold separately] are ergonomic, lighter weight, energy efficient and now offer programmable recipe/batch based holding times and temperatures, alerting staff when freshness has expired or server is empty

Agency:





Specifications

Product #: 51100.0100 Legs: 4" Satin Nickel Legs

Water Access: Plumbed

Finish: Stainless

Funnel: Smart Funnel

Faucet: Side

Additional Features

BrewWISE

Electrical & Capacity

Volts	Amps	Watts	Cord Attached	Plug Type	8oz cups/hr 236ml cups/hr	Input H ² O Temp.	Phase	# Wires plus Ground	Hertz
120/240	16.8	4050	Yes/	-	163	60°F (15.5°C)	1	3	60

Plumbing Requirements

PSI	kPa	Fitting Supplied	Water Flow Required (GPM)				
20-90	138-621	3/8" Male Flare Fitting	1.00				

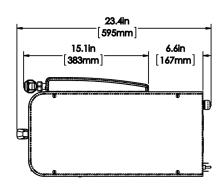
For most current specifications and other info visit bunn.com.

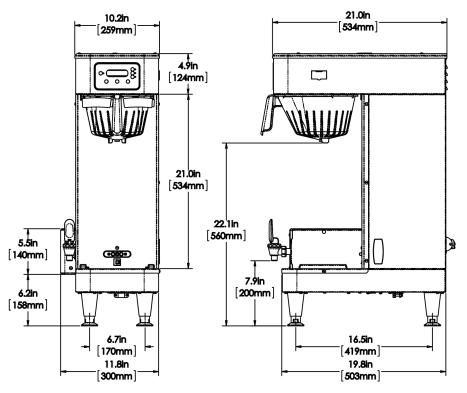
CAD Drawings

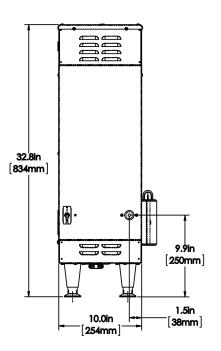
2D	Revit	KLC		
•				



BUNN® reserves the right to change specifications and product design without notice. Such revisions do not entitle the buyer to corresponding changes, improvements, additions or replacements for previously purchased equipment.







Unit				Shipping				
	Width	Height	Depth	Width	Height	Depth	Weight	Volume
English	11.8 in.	32.8 in.	23.4 in.	14.6 in. in.	36.1 in. in.	28.0 in. in.	47.500 lbs	7.787 ft ³
Metric	30.0 cm	83.3 cm	59.4 cm	37.1 cm cm	91.7 cm cm	71.1 cm cm	21.546 kgs	0.221 m³



Related Products & Accessories: ICB SH, Stainless (51100.0100)



FILTERS, GOURMET 500 500/1 50/CL

Product #: 20138.1000



1SH STAND, 120V INF SERIES

Product #: 27825.0200



2SH STAND, 120V INF SERIES

Product #: 27875.0200







KIT, DRIP TRAY INF TWIN SH

Product #: 53452.0000



Product #: 53452.0001



Serving & Holding Options: ICB SH, Stainless(51100.0100)



