Arched Metal Folding Compact Crib

READ ALL INSTRUCTIONS BEFORE ASSEMBLY AND USE OF CRIB. BE SURE TO FOLLOW INSTRUCTIONS CAREFULLY.

- . DO STEP 1 BEFORE UNFOLDING CRIB.
- . NO TOOLS ARE REQUIRED FOR ASSEMBLY.
- . BE SURE TO CHECK THAT ALL PARTS LISTED BELOW ARE INCLUDED BEFORE USING CRIB.

Parts List Units

A - Pre-assembled end panels and rails unit B - Posture board C - Mattress (38" x 24" x 3") D - Posture board hangers (pre-installed) E - Casters F - Foam bumpers



Care Instruction:

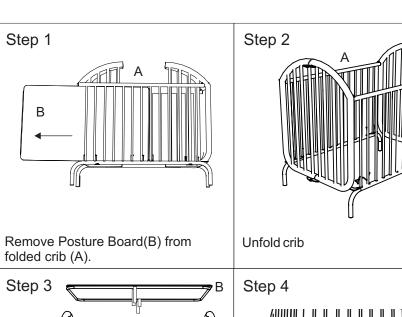
Your crib may be cleaned, using a damp cloth and ordinary mild domestic detergent. Do not use abrasives or bleach. Wipe dry.

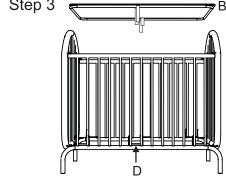
Date of MFG.

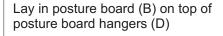
Product# CS 72

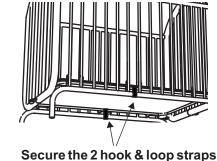
L.A. Baby Juvenile Products 16039 Loukelton Street City of Industry, California 91744 Toll free customer service: 800-584-3094 e-mail: customerservice@lababvco.com



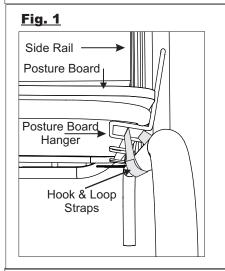


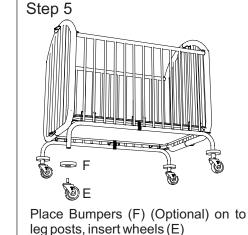


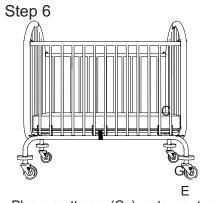




around bottom bars of both crib side rails. (Fig. 1)







Place mattress (C) onto posture board.



Reverse the procedure to fold the crib. Store mattress in folded crib.

MARNING: FAILURE TO FOLLOW THESE WARNINGS AND THE INSTRUCTIONS COULD RESULT IN SERIOUS INJURY OR DEATH.

- NEVER use this product if there are any loose or missing fasteners, loose joints, or broken parts. Check before assembly and periodically during use. Make sure latches are secure. Contact L.A. Baby for replacement parts.
- **NEVER** substitute parts

WARNING: Infants can suffocate.

- In gaps between a mattress too small or too thick and product sides.
- On soft bedding.

NEVER add a mattress, pillow, comforter, or padding.



WARNING: Use only mattress provided by manufacturer, which must be at least 38 inches long by 24 inches wide and not more than 2 inches thick.

- This crib including side rails must be fully erected prior to use.
- When child is able to pull to standing position, set mattress/base to lowest adjustment position and remove bumper pads, large toys, and other objects that could serve as steps for climbing out.
- **NEVER** place a crib near windows where cords from blinds or drapes may strangle a child.
- Discontinue use of the crib when child is able to climb out or reaches a height of 35 inches (890 millimeters), the child should be placed in a youth bed.
- If refinishing, use a non-toxic finish specified for children's products.
- Child can become entrapped and die when improvised netting or covers are placed on top of crib. **NEVER** add such items to confine child in crib.
- NEVER use a water mattress with this crib.
- Always provide the supervision necessary for the continued safety of your child. When used for playing, **NEVER** leave child unattended
- To reduce the risk of SIDS, pediatricians recommend healthy infants be placed on their back to sleep, unless otherwise advised by your physician.
- CAUTION: Keep small parts and plastic bags out of reach of small
- **NEVER** use plastic shipping bags or other plastic film as mattress covers not sold and intended for that purpose. They can cause suffocation



or pacifier cords

WARNING! Strings can cause strangulation! **NEVER** place items with a string around a child's neck, such as hood strings

• **NEVER** suspend strings over a crib or attach strings to toys.

This crib conforms to applicable regulations promulgated by the **Consumer Product Safety Commission.**

This crib meets new C.P.S.C. 16 CFR 1220 and A.S.T.M. 406 Standards. This crib also meets A.S.T.M. 2710 Commercial Crib Standards.

Ins CS 72 En 110911